#### Clean Power Alliance La Canada Flintridge Townhall

January 23, 2024





### Agenda

- What is Community Choice Aggregation?
- Overview of CPA
- + Rates
- Footop Solar
- Fentative Launch timeline
- Customer support and resources
- Questions



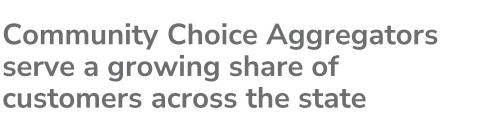


# What is Community Choice Aggregation

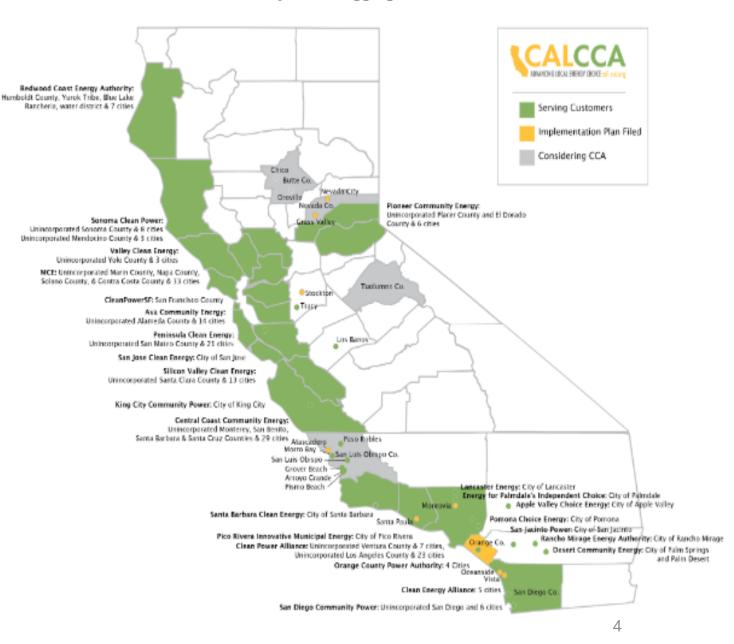


#### **Community Choice Energy**

#### **Community Choice Aggregation in California**



- Enabled by state legislation in 2002
- Currently 25 entities, serving ~ 1/3 of electricity load in CA, most are JPAs
- Provide consumer choice, competition, innovation, local control and investment, and tools for climate action and resilience
- CCAs have driven almost 14,000 MW of new-build clean energy development in CA
- Goals and values differ by CCA



# **Overview of CPA**



We believe in a clean energy future that is local, where communities are empowered, and customers are given a choice about the source of their energy





#### **About Clean Power Alliance**

- CPA serves approximately 1 million customer accounts, representing over 3 million customers and businesses
- 32 member jurisdictions in Los Angeles & Ventura counties – 3 new members in 2024
- Each member has a seat on Board of Directors – One member, one vote
- Largest CCA in CA; more customers on 100% renewable energy rates than any utility in the nation
- Revenues, after costs for power and operations plus financial reserve contribution, are pooled and invested into local programs and procurement





#### Clean Power Alliance is a publicly-owned electricity provider serving customers clean energy at competitive rates

- Clean Power Alliance purchases clean power and Southern California Edison delivers it.
- SCE sends a single monthly bill, which includes SCE charges for electricity delivery and CPA charges for electricity supply/generation.
- Customers automatically enrolled at preferred energy option by jurisdiction, but can change or opt-out at any time.
- CPA charges are NOT an added fee; they simply replace the SCE supply/generation charges on the bill.

We work together to bring you access to the most sustainable energy available





## Rates



#### **Three Rate Options**

Lean Power

 Provides 40% clean energy content at the lowest cost option.
(generally, about 1% -2% discount to SCE's base rate)



 Provides 50% renewable energy content. (generally, at parity with SCE's base rate) 100% Green Power

 Provides 100% renewable energy content, mostly from projects within California. (generally, at a 3% premium to SCE's base rate)

Customers always have the option to opt-out and stay/return to SCE for generation/supply

#### **Rate Comparisons**

Energy Product	SCE Base (~35% renewable)	Lean Power	Clean Power	100% Green Power	
Average Residential Monthly Bill (Jan 2024)	\$208	\$204	\$206	\$214	Averag monthl usage
Comparison to SCE		-2.0%	-1.0%	3.0%	569 kW

100% Green SCE Base **Energy Product** Lean Power **Clean Power** (~35% renewable) Power Average Small Average **Business Monthly Bill** \$291 \$286 \$289 \$300 monthly (Jan 2024) usage 977 kWh **Comparison to SCE** -2.0% -1.0% 3.0%





#### **Current Preferred Energy Options in CPA Territory**



\* Includes member agencies joining in March 2024



4

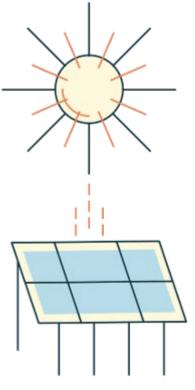
# **Rooftop Solar**



## **Rooftop Solar**

#### Net Energy Metering (NEM)

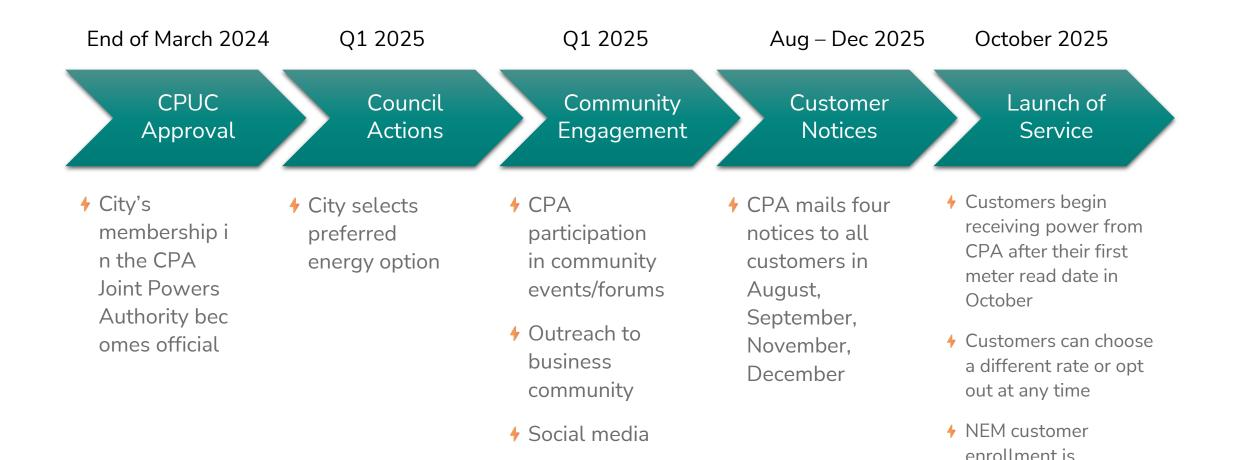
- Clean Power Alliance customers with rooftop solar panels or other generating systems can receive bill credits that offset energy charges and get cash back when they generate more power than they use in a year.
- If you have solar panels at your home or business that were approved by SCE on or before April 14, 2023, nothing changes. You will retain your legacy status and will be enrolled in CPA's and SCE's Net Energy Metering (NEM) programs for the duration of your 20-year legacy period.
- Clean Power Alliance calculates and applies NEM credits on the generation portion of your bill.
- SCE calculates and applies NEM credits on the delivery side of your bill.
- There are a few small differences between how Clean Power Alliance and SCE administer the NEM program.



# Launch Timeline



#### **CPA Tentative Launch Timeline**



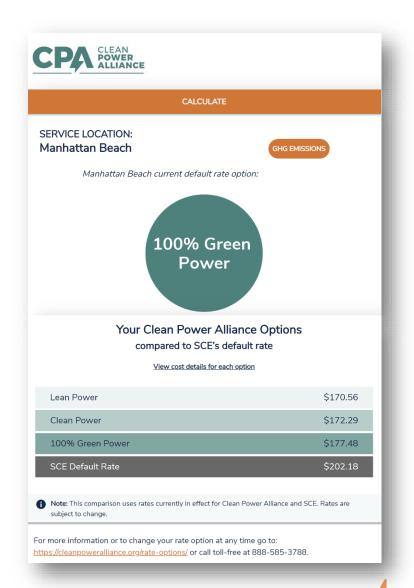
staggered

Customer Support and Resources



#### **Customer Resources**

- Bill Comparison Calculator Compare your energy options and choose the plan that fits you
- Understanding Your Bill Learn about key features of your electricity bill, including energy usage and generation and delivery charges
- SCE and CPA Joint Rate Comparison Current prices and average monthly bills for all CPA and SCE rate schedules
- Frequently Asked Questions Answers to many of the questions commonly asked by new Clean Power Alliance customers
- <u>Customer Programs</u> Save money, earn incentives, and reduce greenhouse gas emissions by taking advantage of CPA's residential and commercial program offerings
- Help Paying Your Bill CPA participates in many programs that help our customers access clean and affordable energy





# Questions

